



# **UBAM - POSITIVE IMPACT EQUITY**

Class IC USD (capitalisation share)

# Factsheet | March 2024 For qualified investors only

# **FUND CHARACTERISTICS**

Legal form	UBAM is a Luxembourg SICAV (UCITS, Part I of the Luxembourg law of 17/12/2010)
Fund domicile	LUXEMBOURG
SFDR Classification	Art. 9
Currency	USD
NAV	113.29
Volatility	21.03%
Fund's AUM	EUR 129.04 mio
Track record since	05 October 2018
Minimum investment	-
Subscription	Daily
Redemption	Daily
Price publication	www.ubp.com
Management fee	1.00 %
Number of issuers	52
ISIN	LU1861463013
Telekurs	43014239
Bloomberg ticker	UBPIICU LX

# SPECIFIC RISKS

Counterparty risk, currency risk, ESG and sustainability risk,

Further information on the fund's potential risks can be found in the prospectus or in the Key Investor Information Documents or Key Information Documents available on www.ubp.com. Any capital invested may be at risk and investors may not get back some or all of their original capital.

	Fund	Index
ESG Quality Score	8.03	
Environmental	6.54	
Social	5.29	
Governance	7.07	
Weighted Average Carbon Intensity*	116.34	
IMAP	14.58	
Source: @2024 MSCLFSG Research LL	C - Reprod	uced by

Source: @2024 MSCI ESG Research LLC - Reproduced by permission.
\*(tons C02e/\$M Sales)





# ABOUT THE FUND

The Fund seeks to grow capital and generate income primarily by investing in equities issued, for at least 70% of its net assets in companies having their registered office in the European Union, in the United Kingdom, in the European Economic Area and/or in Switzerland.

The Fund is actively managed and relatively concentrated (typically containing 35-45 names).

The Fund addresses the fastest growing part of the "sustainable" investment universe - i.e. socially responsible investing. The investment process draws from the collaboration of the investment manager (Union Bancaire Privée, UBP SA) with Cambridge Institute for Sustainability Leadership ("CISL").

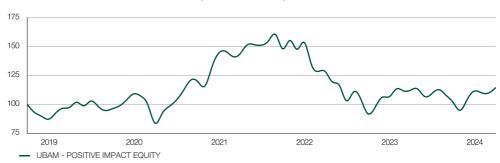
CISL is not involved in the stock selection of this Fund.

A performance fee in reference to the MSCI Europe Equity Net Return Index is applied to some share classes (the "Benchmark"). The Benchmark is not representative of the Fund's risk profile and the portfolio's investments will deviate materially from the Benchmark.

The Fund may invest up to:

- 100% of its net assets in Small and Mid-Capitalization (with a minimum market capitalization of EUR 200'000'000 or equivalent)
- 30% of its net assets in Global Equity (including 15% emerging markets)
- 20% of its net assets in fixed income and money market instruments

# PERFORMANCE EVOLUTION USD (NET OF FEES)



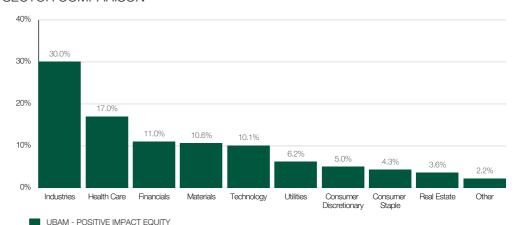
Performance over 10 years or since inception. Source of data: UBP. Exchange rate fluctuations can have a positive or a negative impact on performance. Past performance is not a reliable indicator of future results. The value of investments can fall as well as rise.

# PERFORMANCE HISTORY USD (NET OF FEES)

	March 2024	YTD	2023	2022	2021	2020	2019
UBAM - POSITIVE IMPACT EQUITY	4.17 %	2.54 %	4.55 %	-30.55 %	5.11 %	32.65 %	25.21 %
	3 months	6 months	1 year	3 years	5 years	10 Years	Since inception
UBAM - POSITIVE IMPACT EQUITY	2.54 %	12.30 %	1.93 %	-21.26 %	16.23 %		13.29 %

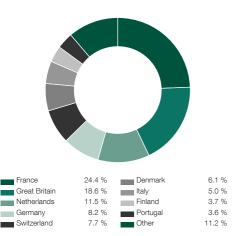
Since launch. Source of data: UBP, Exchange rate fluctuations can have a positive or a negative impact on performance. Past performance is not a reliable indicator of future results. The value of investments can fall as well as rise. Past performance figures are stated in the currency of the share class and calculated with dividends reinvested; they are free of ongoing charges. The calculation does not take into account sales commissions and other fees, taxes and applicable costs to be paid by the investor. For example, with an investment of EUR 100, the actual investment would amount to EUR 99 in the case of an entrance fee of 1%. At investor level, additional costs may also be incurred (e. g. front-end load or custody fee charged by the financial intermediary).

# SECTOR COMPARISON



Source of data: UBF

# COUNTRY BREAKDOWN



Source of data: UBF

### MAIN HOLDINGS

Asset	Sector	Fund weight	
ASTRAZENECA PLC	Health Care	4.4%	
ASML HOLDING NV	Information Technology	4.1%	
NOVO NORDISK CLASS B	Health Care	4.0%	
SCHNEIDER ELECTRIC	Industrials	3.4%	
PRYSMIAN	Industrials	3.2%	
ARCADIS NV	Industrials	3.1%	
TRANE TECHNOLOGIES PLC	Industrials	3.1%	
SPIE SA	Industrials	2.8%	
GEA GROUP AG	Industrials	2.8%	
ROCHE HOLDING PAR AG	Health Care	2.8%	

Source of data: LIBP

#### PORTFOLIO COMPOSITION - MONTHLY EVOLUTION

	March	February	January	December	November
Weight of the top ten holdings	33.63 %	32.86 %	32.58 %	32.22 %	32.77 %
Number of holdings	52	53	52	51	50
Large caps (> USD 10 billion)	58.21 %	60.93 %	60.34 %	61.76 %	65.15 %
Mid caps (USD 2-10 billion)	32.95 %	29.68 %	30.19 %	28.99 %	25.84 %
Small caps (< USD 2 billion)	8.84 %	9.39 %	9.47 %	9.25 %	9.01 %

Source of data: UBF

# **ADMINISTRATION**

#### **Management Company**

UBP Asset Management (Europe) S.A., 287-289, route d'Arlon, L-1150 Luxembourg

#### General distributor, Swiss representative and Swiss paying agent

Union Bancaire Privée, UBP SA, 96-98 rue du Rhône, CH-1211 Geneva 1

### Administrative agent, registrar and transfer agent

CACEIS Bank Luxembourg Branch, 5, allée Scheffer, L-2520 Luxemboura

# Custodian bank

BNP Paribas S.A. Luxembourg Branch 60 avenue J.F. Kennedy, L-1855 Luxembourg

Deloitte Audit S.à.r.l, 20 Boulevard de Kockelscheuer, L-1821 Luxembourg

# Legal form

UBAM is a Luxembourg SICAV (UCITS, Part I of the Luxembourg law of 17/12/2010)

# REGISTRATION AND DOCUMENTATION

#### Countries where Distribution is Authorised

Depending on the country, certain share classes may or may not be registered for public distribution. The registered share classes are recorded in a Key Investor Information Document (KIID). Investors are invited to inform themselves about the registered share classes or to request copies of the relevant KIIDs from the fund's headquarters, the general distributor (Union Bancaire Privée, UBP SA, Geneva), or from the local representative for their country.

Registered Office UBP Asset Management (Europe) S.A., 287-289, route d'Arlon, L-1150 Luxembourg

Representatives

Portugal

Austria Erste Bank der Österreichischen Sparkassen AG, 21 Graben, A-1010 Wien

Caceis Belgium Fund Administration Service & Technology Network Belgium, Avenue du Port 86 C, b320, B-1000 Bruxelles Belgium

Caceis Bank, 1-3, Place Valhubert, F-75206 Paris Cedex 13 France

State Street Bank S.p.A., con sede legale in Via Ferrante Aporti, 10, 20125 Milano Allfunds Bank S.A., via Santa Margherita 7, I-20121 Milano BNP Paribas Securities Services, Succursale di Milano, con sede in Milano, Piazza Lina Bo Italy

BEST - Banco Electronico de Serviço Total S.A., Praça Marquês de Pompal, no. 3 - 3° 1250

161 Lisboa Union Bancaire Privee, UBP SA, Singapore Branch, Level 24, One Raffles Quay, South Tower, Singapore 048583 Singapore

Allfunds Banks S.a., 57 Nuria, E-28034 Madrid Spain

UBP Gestion Institutional S.A., Avenida Diagonal 520 2°, 2a-B, E-08006 Barcelona

Sweden Skandinaviska Enskilda Banken AB (PUBL) ("SEB"), 106 40 Stockholm Union Bancaire Privée, UBP SA, 96-98 rue du Rhône, CH-1211 Genève 1 Switzerland United Kingdom Union Bancaire Privée, 26-37 Seymour Mews, London, W1H 6BN

OTHER COUNTRIES Countries where distribution is authorised: Netherlands, Gibraltar

# **GLOSSARY**

### Benchmark

Index used as basis for measuring the performance of an investment fund. Also called reference index or comparison index.

Volatility is a statistical measure of the dispersion of returns for a given security or market index. In most cases the higher the volatility the riskier the security. Computed over the last 10 years or since inception.

The tracking error measures how close security or portfolio returns are to benchmark returns over time. The TE can be viewed as an indicator of how actively a fund is managed and its corresponding risk level. Computed over the last 10 years or since inception.

THIS IS A MARKETING DOCUMENT. It reflects the opinion of Union Bancaire Privée, UBP SA or any entity of the UBP Group (hereinafter "UBP") as of the date of issue. It is not intended for distribution, publication, or use in any jurisdiction where such distribution, publication, or use would be unlawful, nor is it directed at any person or entity at which it would be unlawful to direct such a document.

astribution, britise in any jurisdiction where such distribution, publication, or does would be drillawful, not is it directed at any person or entity at which it would be drillawful, for is it directed at any person or entity at which it would be drillawful, not is it directed at any person or entity, at which it would be drillawful, not six document. This document has been made on a best-effort basis, is furnished for information purposes only and does not constitute an offer or a recommendation to purchase or sell any security, unless otherwise provided for in the present disclaimer. The opinions herein do not take into account individual investors' circumstances, objectives, or needs. Each investor must make his own independent decisions regarding any securities or financial instruments mentioned herein. Before entering into any transaction, each investor is urged to consider the suitability of the transaction in relation to his particular circumstances and to independently review, with professional advisors as necessary, the specific risks incurred, in particular at financial, regulatory and tax levels. The information and analysis contained herein has been based on sources believed to be reliable. However, UBP does not guarantee its timeliness, accuracy, or completeness, nor does accept any liability for any loss or damage resulting from its use. All information and opinions are subject to change without notice. **PAST PERFORMANCE IS NO GUARANTEE OF CURRENT OR FUTURE RETURNS.** This document has not been produced by UBP's financial analysts and is not to be considered as financial research. The investments mentioned herein may be subject to risks that are difficult to quantify and to integrate into the valuation of investments.

The present document constitutes neither an offer nor a solicitation to subscribe for shares in the fund(s) or sub-fund(s) mentioned, in any jurisdiction where such an offer or solicitation would not be authorised, or to any person to whom it would be unlawful to make such an offer

Duchy of Luxembourg.

In Switzerland, UBP is authorised and regulated by the Swiss Financial Market Supervisory Authority (FINMA); in the United Kingdom, it is authorised by the Prudential Regulation Authority (PRA)

# **UBAM - POSITIVE IMPACT EQUITY**

and regulated by the Financial Conduct Authority (FCA).